UC RIVERSIDE Student Affairs Assessment & Research

UCUNDERGRADUATE EXPERIENCE SURVEY (UCUES) 2020 Time Allocation

UCR Response Rate: 48% (N=10,269) UC-Wide Response Rate: 35% (N=75,236) **UCUES.UCR.EDU**



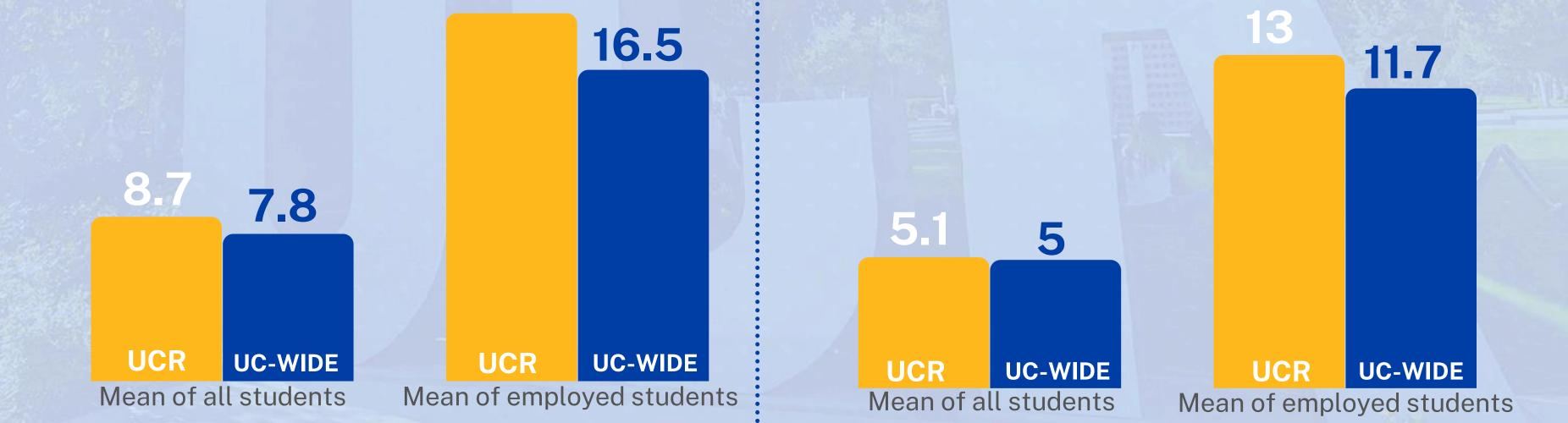
Time Allocation ic year, undergraduate respondents reported spending t

During this academic year, undergraduate respondents reported spending the following # of hours in a typical week (7 days) on the following activities:

Paid employment (including internships) on and off campus

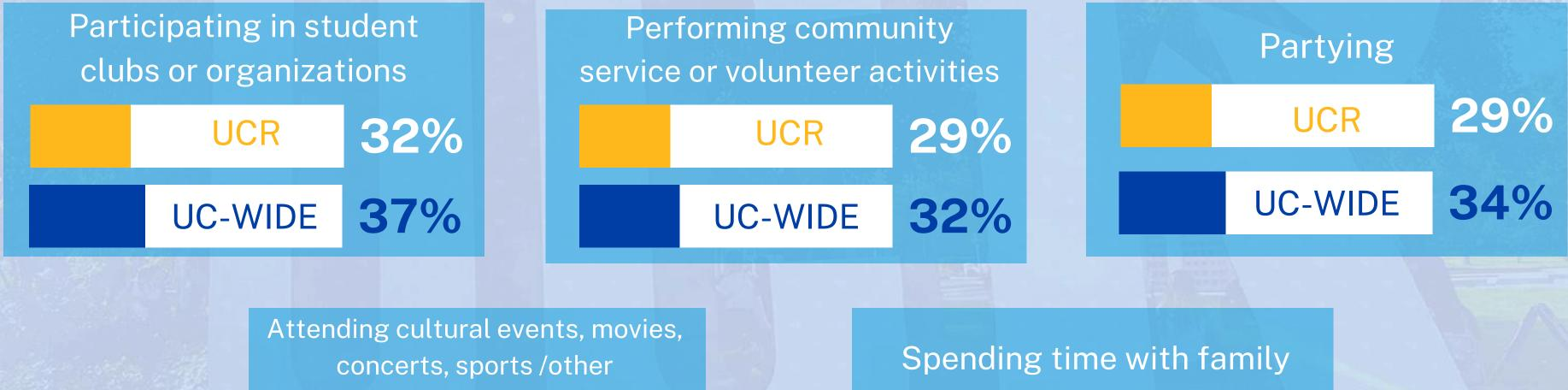
19.5

Of your hours spent working for pay, about how many hours were related to your academic interests?





Time Allocation During this academic year, undergraduate respondents reported spending 1-5 hours in a typical week (7 days) on the following activities:



entertainment with others

UCR

52% UC-WIDE

44%

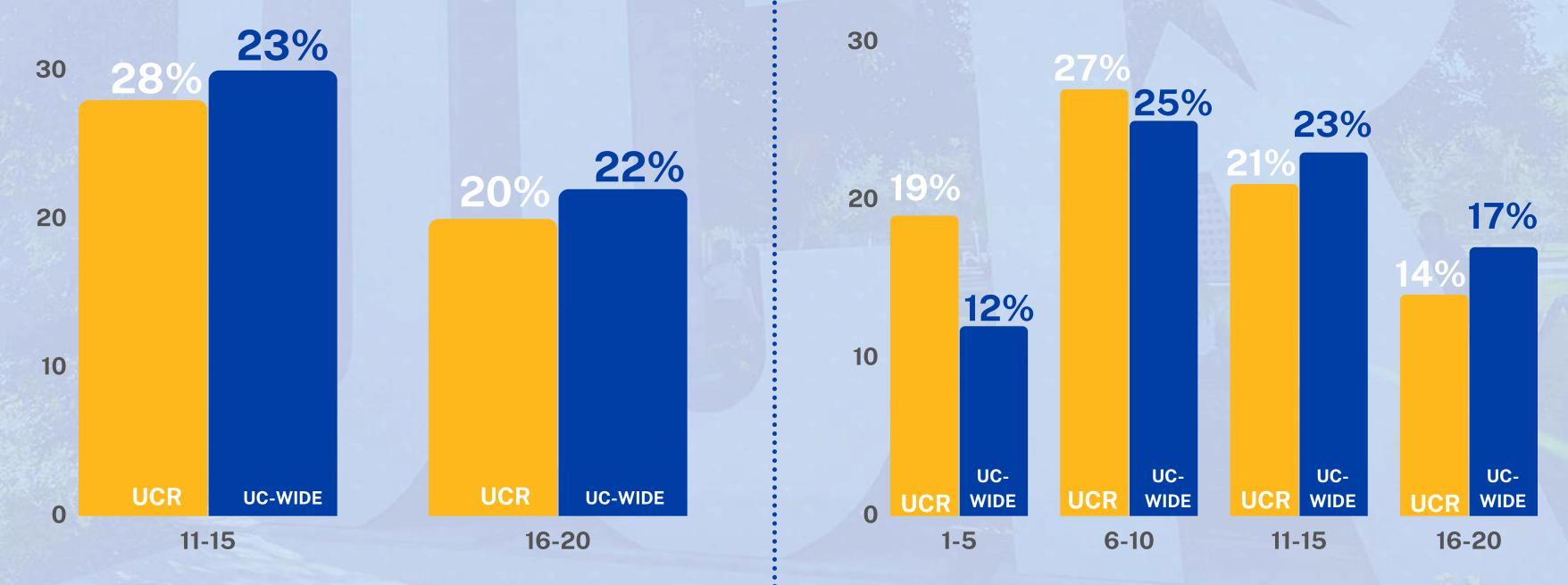
34% UCR 37% **UC-WIDE**



Time Allocation

During this academic year, undergraduate respondents reported spending 1-5 hours in a typical week (7 days) on the following activities:

Attending classes, discussion sections, or labs



Studying and other academic activities outside of class



Time Allocation During this academic year, undergraduate respondents reported spending the following # of average hours per night they slept on weeknights:

